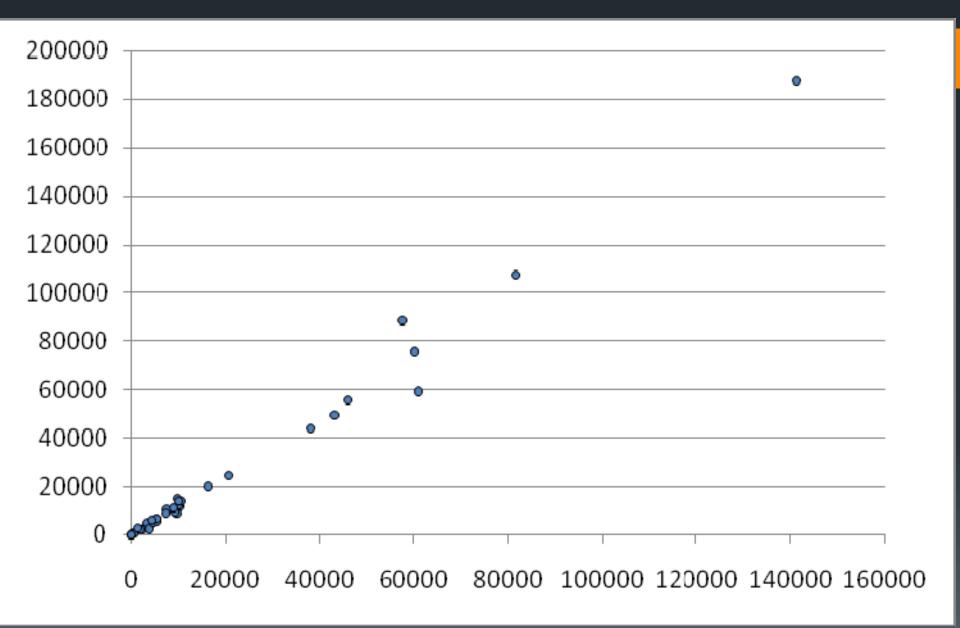
# WATCH YOUR MIND! IT'S STATISTICS

WITH FOLLOWING REVEAL



#### WHAT IS STATISTICS?

THAT'S AN ART TO MAKE REASONABLE CONCLUSIONS USING SMALL SAMPLES OF DATA


Y.TYURIN

WHAT IS STATISTICAL DATA?

ANYTHING YOU USE FOR EXTRACTING INFORMATION FROM

PICTURING IS A GREAT DEAL EXITING OCCUPATION,

IF ONLY YOU LIKE PENCILS. EVEN IF YOU DON'T KNOW GEOMETRY





BUT IF YOU LEARN A BIT MORE THAN JUST USING PENCILS...

FOR EXAMPLE
ABOUT
PERSPECTIVE
OR SCALAR
PRODUCT

### LET'S CHECK YOUR IQ

**Q1** 

HUMPTY ←→ ????

#### CONTINUE

Q2

STATISTICS  $\longleftrightarrow$  PROB. THEORY

#### **HOW DOES IT WORK?**

# COMPARE DETERMINISTIC AND PROBABILISTIC WAYS

# DETERMINISTIC WAY OF THINKING

GIVEN THAT 0<1 (TRUE),

PROVE: 1<2.

FROM THE OTHER:

ASSUME (HYPOTHESIS) THAT 1 ≥ 2.
IF SO THEN SUBTRACT 1 FROM BOTH PARTS:

 $0 \ge 1$ .

THAT'S IMPOSSIBLE. CONTRADICTION.
THE ASSUMPTION IS REJECTED FOR SURE

# STATISTICS IS LIFE. LIFE IS NOT MUCH DETERMINISTIC

# BRITISH SCIENTISTS HAVE JUST DISCOVERED

EVERYTHING IS
POSSIBLE BUT
A SIGNIFICANT
PART OF
EVERYTHING
IS UNBELIEVABLE





GIVEN: LIKELY EVENTS HAVE Pr ≥ 0,05 (MAY BE TRUE)

**CHECK THE HYPOTESIS:** 

AT LEAST HALF OF CANDIES IN THE 2ND BAG ARE **GREEN** 

IF SO THEN

Pr(PURPLE)<???

FROM THE SAMPLE:

Pr(5 PURPLE IN ROW)<???

**THAT'S UNLIKELY!** 

THE HYPOTHESIS'S REJECTED PRACTICALLY FOR SURE (ON THE CHOSEN LEVEL).

GIVEN: LIKELY EVENTS HAVE Pr ≥ 0,05 (MAY BE TRUE)

**CHECK THE HYPOTESIS:** 

AT LEAST HALF OF CANDIES IN THE 2<sup>ND</sup> BAG ARE GREEN

IF SO THEN

Pr(PURPLE)<0.5

FROM THE SAMPLE:

Pr(5 PURPLE IN ROW)<???

**THAT'S UNLIKELY!** 

THE HYPOTHESIS'S REJECTED PRACTICALLY FOR SURE (ON THE CHOSEN LEVEL).

GIVEN: LIKELY EVENTS HAVE Pr ≥ 0,05 (MAY BE TRUE)

**CHECK THE HYPOTESIS:** 

AT LEAST HALF OF CANDIES IN THE 2ND BAG ARE **GREEN** 

IF SO THEN

Pr(PURPLE)<0.5

FROM THE SAMPLE:

 $Pr(5 PURPLE IN ROW) < 0.5^5 = 1/32 < 0.05$ **THAT'S UNLIKELY!** THE HYPOTHESIS'S REJECTED PRACTICALLY

FOR SURE (ON THE CHOSEN LEVEL).

## LET'S COMPARE

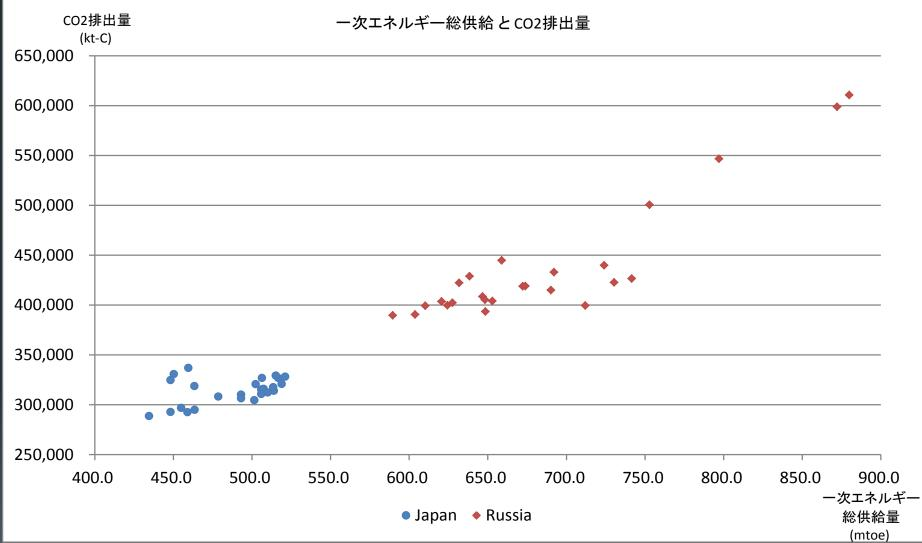
DETERMINISTIC	PROBABILISTIC
AN ASSUMPTION	A HYPOTHESIS
LOOKING FOR A CONTRADICTION WITH THE ASSUMPTION	LOOKING FOR A UNLIKELY EVENT WITH THE HYPOTHESIS
IF FOUND: THE ASSUMPTION IS WRONG FOR SURE	IF : THE HYPOTHESIS REJECTED ON THE CHOSEN LEVEL (AFFORDABLE PROBABILITY)
IF NOT FOUND: ????????	IF NOT: ????????

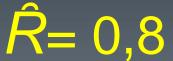
## LET'S COMPARE

DETERMINISTICD	PROBABILISTIC
AN ASSUMPTION	A HYPOTHESIS
LOOKING FOR A CONTRADICTION WITH THE ASSUMPTION	LOOKING FOR A UNLIKELY EVENT WITH THE HYPOTHESIS
IF FOUND: THE ASSUMPTION IS WRONG FOR SURE	IF : THE HYPOTHESIS REJECTED ON THE CHOSEN LEVEL (AFFORDABLE PROBABILITY)
IF NOT: THE ASSUMPTION CAN'T BE REJECTED (DOESN'T MEEN IT'S TRUTH)	IF NOT: ???????

## LET'S COMPARE

DETERMINISTIC	PROBABILISTIC
AN ASSUMPTION	A HYPOTHESIS
LOOKING FOR A CONTRADICTION WITH THE ASSUMPTION	LOOKING FOR A UNLIKELY EVENT WITH THE HYPOTHESIS
IF FOUND: THE ASSUMPTION IS WRONG FOR SURE	IF : THE HYPOTHESIS REJECTED ON THE CHOSEN LEVEL (AFFORDABLE PROBABILITY)
IF NOT: THE ASSUMPTION CAN'T BE REJECTED	IF NOT: THE HYPOTHESIS CAN'T BE REJECTED ON THE CHOSEN LEVEL





GIVEN: LIKELY EVENTS HAVE Pr ≥ 0,05 CHECK THE HYPOTESIS:

ENERGY SUPPLY AND CO<sub>2</sub> EMISSION ARE INDEPENDENT VALUES

IF SO THEN R = 0FROM THE SAMPLE:  $\hat{R} = 0,8$  $Pr(|\hat{R}| \ge 0,8) < 0,05$ THE HYPOTHESIS'S REJECTED

#### TYPES OF STATISTICS

**DATA REPRESENTATION** 

**DESCRIPTIVE STATISTICS** 

MATH STATISTICS (VERIFICATION, MODELLING) – NEEDS PROB.THEORY

JUST SO STATISTICS (AS A SORT OF ENTERTAINMENT)

#### TYPES OF STATISTICS

DATA REPRESENTATION
DESCRIPTIVE STATISTICS

**SEARCHING AND POSING HYPOTHESES** 

DO NOT MIX, PLEASE

MATH STATISTICS USING PT (VERIFICATION, MODELLING)

JUST SO "STATISTICS" (AS AN ENTERTAINMENT OR CHEATING)

# MAKING HYPOTHESES INTERESTING, EXITING, EDUCATIONAL, DEVELOPING

VERIFYING HYPOTHESES
IMPOSSIBLE UNTIL WE USE PR.THEORY

MAKING CONCLUSIONS FOR SURE HARMFUL, DISTRACTING, CREATING FALSE IMAGINATIONS

#### SO, LET US:

- ENJOY STATISTICS WITHOUN PRETENDING WE APPLY 'A SCIENTIFIC METHODS'
- KEEP AND DEVELOP CRITICAL REASONING
- UNDERSTAND THE NATURAL BOUNDARIES OF OUR RESEARCHS WITH STUDENTS
- LEARN ABOUT PROBABILITIES TO EXPAND OUR CAPABILITIES IN INVESTIGATING THE WORLD

### THANK YOU, FRIENDS

SCHOOL PROBABILITY LAB: http://ptlab.mccme.ru